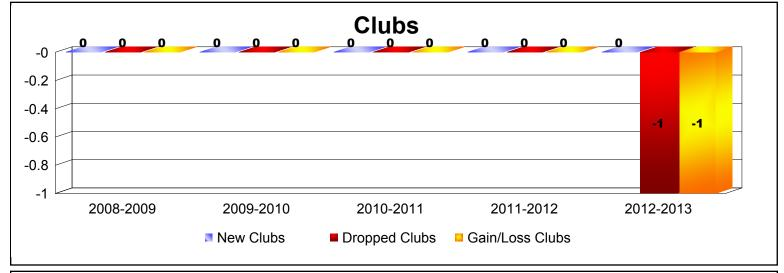
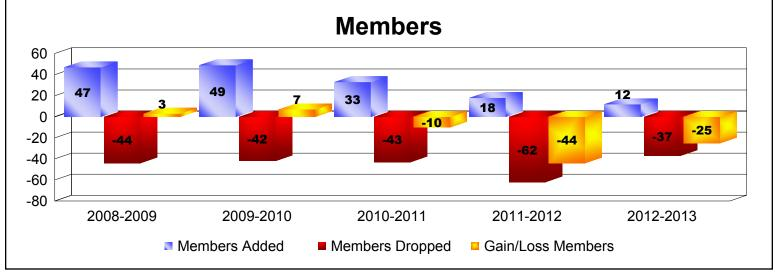
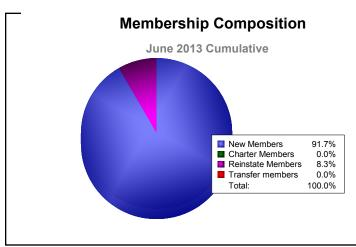
District 19 F IDAHO

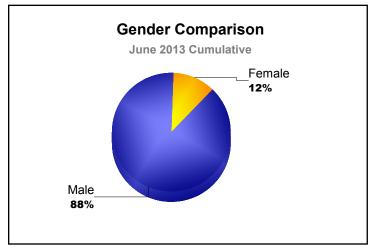
As of June 2013 Cumulative

Year	New Clubs	Dropped Clubs	Gain/ Loss Clubs	New Members	Charter Members	Reinstate Members	Transfer Members	Total Member Added	Total Members Dropped	Gain/ Loss Members
2008-2009	0	0	0	44	0	1	2	47	-44	3
2009-2010	0	0	0	42	0	6	1	49	-42	7
2010-2011	0	0	0	24	0	9	0	33	-43	-10
2011-2012	0	0	0	17	0	1	0	18	-62	-44
2012-2013	0	-1	-1	11	0	1	0	12	-37	-25
Average	0	0	0	28	0	4	1	32	-46	-14









Year	New Clubs	Dropped Clubs	Gain/ Loss Clubs	New Members	Charter Members	Reinstate Members	Transfer Members	Total Member Added	Total Members Dropped	Gain/ Loss Members
2008-2009	0	-2	-2	138	0	3	1	142	-165	-23
2009-2010	0	-1	-1	101	0	5	5	111	-163	-52
2010-2011	0	0	0	101	0	7	6	114	-89	25
2011-2012	0	-1	-1	74	0	5	11	90	-125	-35
2012-2013	0	0	0	65	0	1	2	68	-126	-58
Average	0	-1	-1	96	0	4	5	105	-134	-29

